

Try some of the following activities to help your child to learn their spelling words.

The activities are (roughly) arranged in three sections according to the VARK learning styles, which may be of interest.

Overall, they are designed to make the learning of spelling enjoyable!

The activities coloured in a pale blue tint are those for which a partner is needed.

Visual learners: People with a strong visual preference for learning. These learners like different formats, space, graphs, charts, diagrams, maps and plans.

Newspaper Words
Cut out letters from
a newspaper or
magazine to make
your spelling words.



Spider Words
Draw a large spider
(8 legs, head and body) Number
each part up to 10.
Write your words on cards and number them 1-10 on the back. Now your partner reads one out. If you can spell it, colour the part with that number

Rainbow Words
Draw a rainbow.
Write all your words
in each arc using a
different colour for
each arc.



Cartoon Words
Illustrate each of your words with a funny picture or cartoon.



Colour Block Words
Draw around the
outline of the word.
Block out the
shapes in colours.
Use the shape to
help you recognise
if the word is
correct.



<u>Pyramid words</u> For example:

C Co Cou Coul Could Naughty Letter Words Find the naughty letter (the one you

on.

letter (the one you miss out or get wrong)
Write the naughty letter much bigger.



Wrong Words
Write the word out
and include some
wrong spellings.
Can your partner
find the correct
spelling?

Enyway Anyway Anyweigh Word in a word
Can you spot a
word within a
word?
There is an end in
friend
There is a hat in
what



Word Chain
Get someone to
test you on your
words. Add each
correct word to a
colourful paper
chain.



Auditory learners: People with a strong aural preference for learning. Enjoy discussions, stories, guest speakers and chat!

Rhyming Words
Write each of your
spelling words with
a rhyming word
next to them.






Memory Words Use a mnemonic Eg:

Oh you lucky duck For

Could Would Should



Mispronounced Words

Say the word as it looks Bus-i-ness Pass the Words
Put all your words in
a box of some kind.
Play music and
pass the box. When
the music stops pull
out a word and
read it. The other
person must spell it.
Get points for a
correct spelling.

Sing or Clap Words Clap the syllables: El/e/phant

Sing the word to a tune:
Beautiful





Read/Write learners: People with a strong read/write preference for learning. Especially like: lists, notes and text in all its formats and whether in print or online.


Square Words
Draw a large
square filling your
page. Write your
words in it, around
the edge. Keep
going until you get
to the middle!

LCWC Words
Draw up a look
cover write check
grid and practise
your words.



Words definition
Look up your words
in a dictionary (in a
book or online) and
write down a
simple definition.

Story Words
Write a short story
using all of your
words.



Silly Sentence Words Write silly sentences using a spelling word in each sentence.

Alphabet Words Write your words in alphabetical order.



Fancy Words
Write your words
using different
types of fancy
lettering:

lettering: **Could** Could

u |

Words without
Vowels
Write all of your
words replacing
Wards words

words replacing the vowels with a line. Go back and see if you can fill in the vowels: d - g Backwards Words
Write your spelling
words forwards and
then backwards.



<u>Irio of Words</u>
Write the words out 3 times, starting small and getting larger each time.

Friend Friend Friend

Code Words
Come up with a
code for each
letter of the
alphabet. Then
write your spellings
in code.

Eg: £CƏ

d = £, o = C, g = ∂

Word Arithmetic
Vowels are worth
10 and consonants
are worth 5. Write
your words and find
the total of each.
Dog
= 5 + 10 + 5.

<u>Snake Words</u> Write your en

Write your entire list of spellings end-to-end as if they were one long word. Show each new word by writing it in a different colour. Eg: catdogtrain

Riddle words
Write a riddle for each of your words. (Don't forget to answer them!)
Eg: I am cute. I bark at the

postman. Answer:

dog.

<u>Upper and Lower</u> <u>Words</u>

Write your words once using all capital letters and then using all lower case letters.



Kinesthetic learners: People with a strong kinesthetic preference for learning. Enjoy using their senses, practical exercises, examples, cases, use of trial and error.

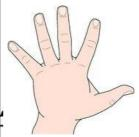
Stepping Words On small pieces of paper, write all of the letters of the alphabet. Spread them out on the floor. One person reads a word aloud while the other spells it out by stepping on the letters in the correct order. (Or adapt to a table game, playing with a toy.)

Tracing Words
Sprinkle talcum
powder/flour/rice/s
and or similar in a
baking tray. Use
your finger to trace
out your words.



Other Handed
Words
Write your word

Write your words with the hand you usually write with. Then, write the words again using the other hand!



Driving Words

Write out the whole alphabet on a long strip of paper. Spell out each word by driving a toy car to each letter in the right order! You could draw lines for the route if you wish.



Throwing Words

Decide which word you want to spell. Throw a ball with a partner. Every time you throw it, say the next letter of the word until you have spelt it out. Play again.

